





November 8th, 2019 Ottawa, ON

@niknanos


Chief Data Scientist and President NANOS RESEARCH

Chair, Board of Governors, Carleton University, Ottawa

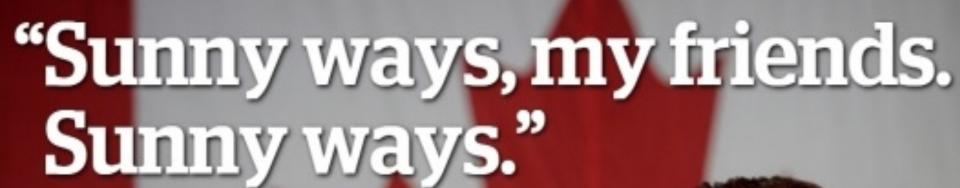
Research Professor, State University of New York

"Events, dear boy, events"

Harold Macmillan British PM (1957-63)







Justin Trudeau references Wilfrid Laurier during his election night victory speech

NATIONAL BALLOT

A national dual-frame (land+cell) random telephone survey is conducted nightly by Nanos Research throughout the campaign using live agents. Each evening a new group of 400 eligible voters are interviewed. The daily tracking figures are based on a three-day rolling sample comprised of 1,200 interviews. To update the tracking a new day of interviewing is added and the oldest day dropped. The margin of error for a survey of 1,200 respondents is ±2.8 percentage points, 19 times out of 20.

Contact: Nik Nanos nik@nanos.co Ottawa: (613) 234-4666 x 237 Website: www.nanos.co

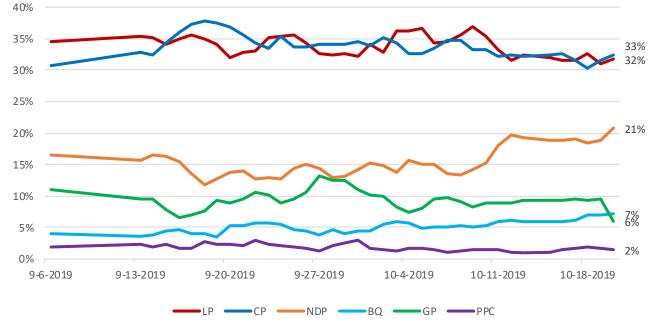
Methodology: www.nanos.co/method

<u>Subscribe</u> to the Nanos data portals to get access to detailed demographic and regional breakdowns.

UNDECIDED > 10%

Question: If a FEDERAL election were held today, could you please rank your top two current <u>local</u> voting preferences? [First ranked response]

Source: CTV, Globe, Nanos nightly election tracking ending October 20th, 2019. The data below represents the weekly tracking for August 2019. Nightly election tracking started on September 11th, 2019.





PREFERRED PRIME MINISTER



A national dual-frame (land+cell) random telephone survey is conducted nightly by Nanos Research throughout the campaign using live agents. Each evening a new group of 400 eligible voters are interviewed. The daily tracking figures are based on a three-day rolling sample comprised of 1,200 interviews. To update the tracking a new day of interviewing is added and the oldest day dropped. The margin of error for a survey of 1,200 respondents is ±2.8 percentage points, 19 times out of 20.

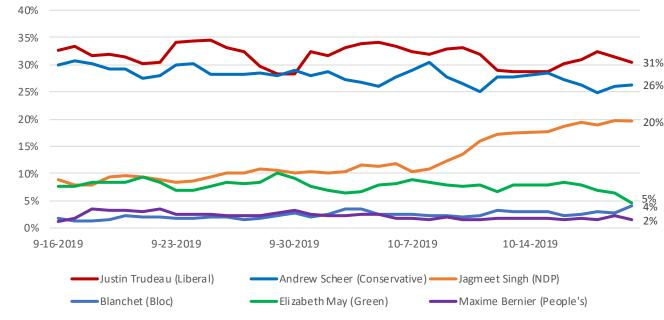
Contact: Nik Nanos nik@nanos.co Ottawa: (613) 234-4666 x 237 Website: www.nanos.co

Methodology: www.nanos.co/method

<u>Subscribe</u> to the Nanos data portals to get access to detailed demographic and regional breakdowns.

Question: Of the current federal political party leaders, could you please rank your top two current local preferences for Prime Minister? [ROTATE PARTY LEADERS] [First ranked response]

Source: CTV, Globe, Nanos nightly election tracking ending October 15th, 2019. The data below represents the weekly tracking for August 2019. Nightly election tracking started on September 11th, 2019.









Qualities of a good political leader

Justin Trudeau

Andrew Sheer

[50%] [39%] [58%]

Jagmeet Singh

Yves-François Blanchet

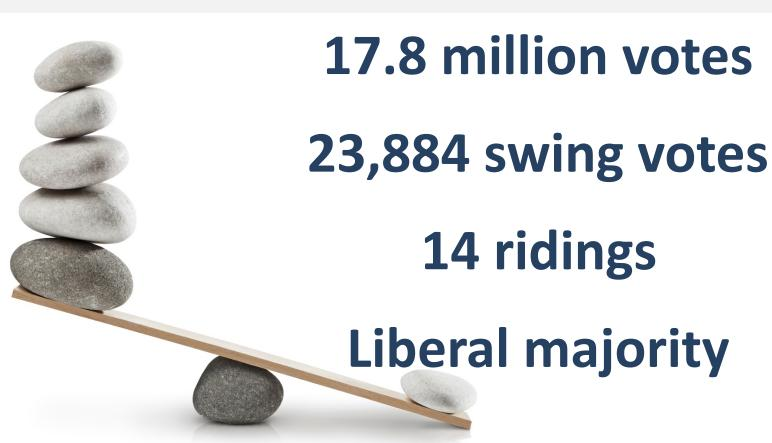
Elizabeth May

Maxime Bernier

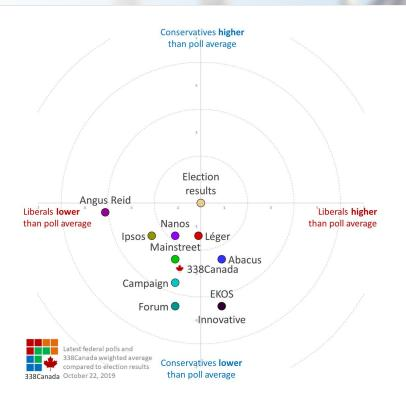
[51%] [33%] [13%]

TYRANNY OF SMALL NUMBERS





ELECTION RESULTS

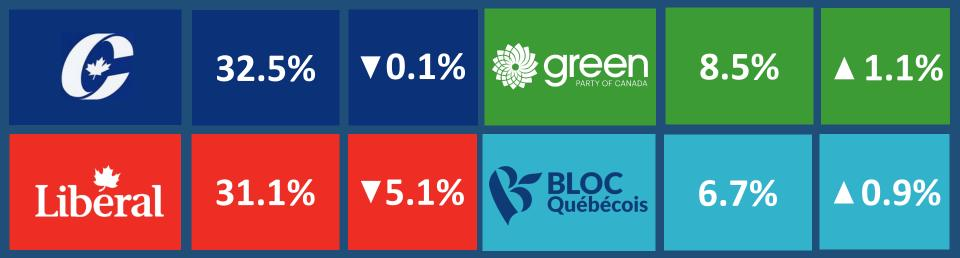


Party	Sunday 20 th Only	Election Results 2019	Variance
Conservative	32.5%	34.4%	-1.9
Liberal	31.7%	33.1%	-1.4
NDP	20.8%	15.9%	+4.9
GPC	6.0%	6.5%	-0.5
BQ	7.2%	7.7%	-0.5
PPC	1.5%	1.6%	-0.1
Other	0.3%	0.5%	-0.2
Decided Voters	n=739		









Four Week

Change

Ballot

Support

19.0%

(n) NANOS

***NDP**

Ballot

Support

1.8%

Four Week

Change

1,000 random telephone interviews (land- and cell-lines) with Canadians age 18 years and over, ending November 1st, 2019. The data is based on a four week rolling average where each week the oldest group of 250 interviews is dropped and a new group of 250 is added. A random telephone survey of 1,000 Canadians is accurate 3.1 percentage points, plus or minus, 19 times out of 20.

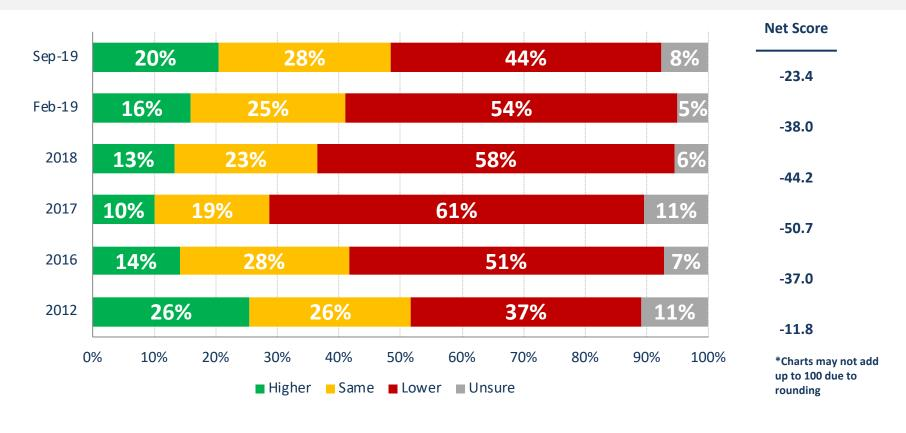
▲3.4%

Creeping Populism



Future standard of living



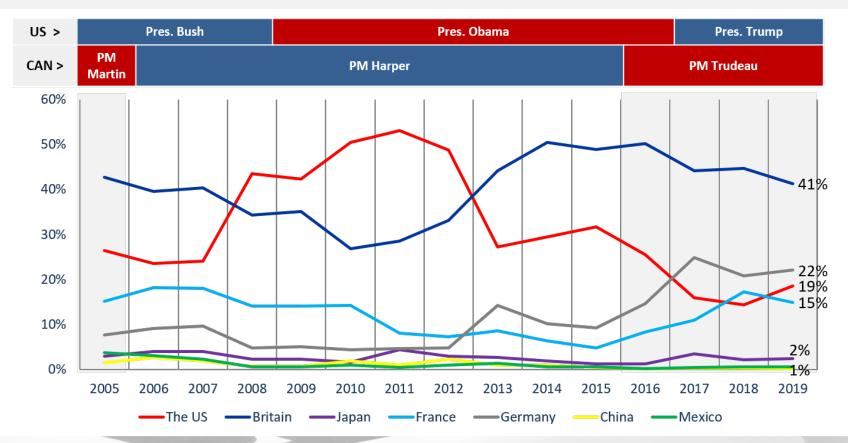


O NANOS RESEARCH

Canadians on human rights



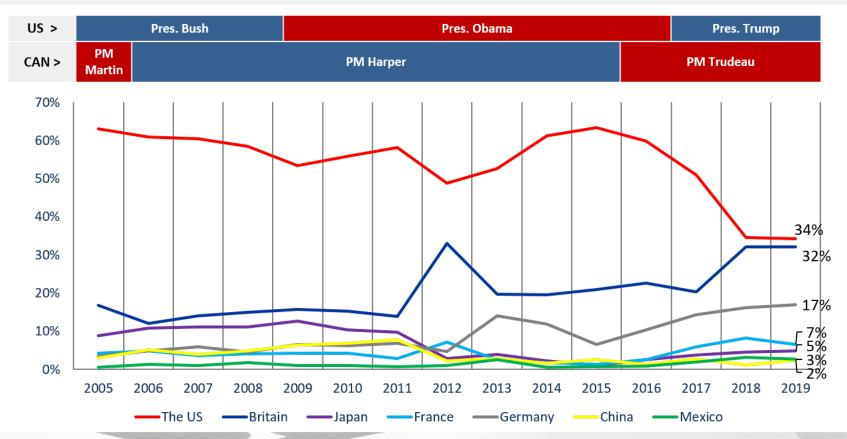




Canadians on business values







- ☑ Perceived stability may be the primary frame for foreign relations
- ☑ Election lacking a focus on major issues more focused on gotcha politics
- ☑ Disconnect between voters and front runners.
- ☑ Election scenario outcomes for the House of Commons